


9,000 BTU/H SLIM DUCTED IDU

SUBMITTAL COVER SHEET

DATE		



CAPACITIES			
Cooling Capacity (BTU/hr)	Rated	9000	
Heating Capacity (BTU/hr)	Rated	10000	
ELECTRICAL DATA			
Voltage/Phase/Frequency	208-230V, 1 Phase, 60 Hz		
LINE SET REQUIREMENTS			

LINE SET REQUIREMENTS		
Connection Type	Flare	
Liquid	Ø1/4" (Ø6.35mm)	
Gas	Ø3/8" (Ø9.52mm)	
Drain Port O.D. / Drain Hose I.D.	Ø1" (Ø25mm)	
Braint of C.B./ Braint lose i.B.	01 (02311111)	

INDOOR UNIT DIMENSIONS				
Unit Dimensions	Width	27 9/16"		
	Depth	19 15/16"		
	Height	7 7/8"		
Carton Dimensions	Width	33 7/8"		
	Depth	21 1/4"		
	Height	11"		
Net Weight	39.0 lbs.			
Gross Weight	50.0 lbs.			

INDOOR UNIT FAN DATA			
Air Flow (CFM)	Low	177	
	Medium	283	
	High	353	
Туре	DC		
RLA	1.11		
Sound Pressure (dB(A))	Low	32	
	Medium	35	
	High	38	
Static Pressure (in wg)	0-0.16		

PRODUCT FEATURES

- Wired Thermostat Included
- Auto Restart
- Auto Changeover
- 24-hour Timer



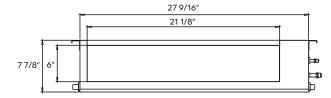


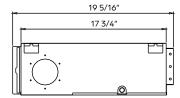


9,000 BTU/H SLIM DUCTED IDU

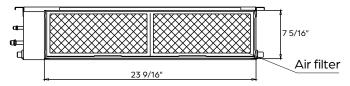
DIMENSIONS - DRAD09F1A

Unit and air outlet dimensions

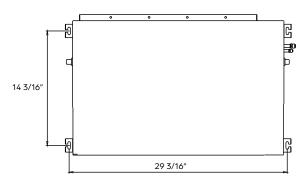




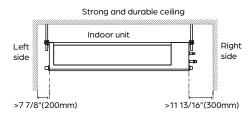
Air inlet dimensions

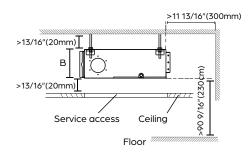


Mounting dimensions for ceiling bolts

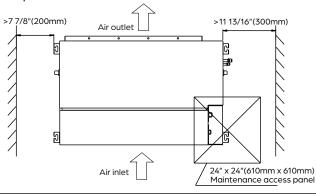


Installation clearances





Maintenance access panel





NOTE

For horizontal installation only.